# NEXUS 7700G2

**AUTOMATIC HARDNESS TESTER** 

UNIVERSAL | ROCKWELL, VICKERS, KNOOP & BRINELL







# NEXUS **7700**G2

# The icon of Universal hardness testing!

Revival of the NEXUS 7700G2 as the world's most popular Universal Hardness Testing machine. This next generation of the originally 1960's developed matt screen universal hardness tester with swivel system for indenters and objectives offers significant new features and benefits for its enthusiastic users.

There is a new high resolution 11 megapixels camera on board of the 7700G2 supporting a brand new, infinite type optical system. Image quality - far superior to any similar machine on the market.

Unique is the Quick Change adapter for objectives. It now takes less than 2 seconds to change the magnification objective to a larger or lower magnification at choice.

The new software platform with larger screen provides simple operation and a low learning curve. IMPRESSIONS™ 4 also supports the use of motorized stages on the 7700G2.

Economic high-end hardness testing according to ASTM, ISO, JIS and GB standards.



# **CONVENIENT TEST FORCE RANGE, SUPPORTING ALL COMMON SCALES!**

500gf **NEXUS 7700G2** 250kgf

# HIGHLIGHTS

- Load cell, Closed loop, force feedback, load application system.
- Infinite color corrected optical system with autofocus (AF)
- 3 11 Megapixels, 4K+ Full HD camera system, with zoom and autofocus
- 22" industrial HD touchscreen, height adjustable
- 5 Two position swivel system, indenter/objective
- 6 Quick change objective adapter, change objectives in just a few seconds
- Special Brinell objective BRI-LED and ringlights available
- Workstage illumination and process indicators
- Precision Z-axis displacement by ergonomic handwheel
- 10 Integrated (or external) high performance system controller i7 processor
- 11 Optional adjustable workpiece clamp
- 12 Manual and motorized CNC X-Y stages and/or anvils at choice
- Workpiece accommodation: 340 mm (H) x 205 mm (D)





# **ROCKWELL**

### **EN-ISO 6508, ASTM E-18, JIS Z 2245**

Regular Rockwell scales; Pre Load 10kgf, Main Load 60kgf | 100kgf | 150kgf

A B C D E F G H K L M P R S V

Superficial Rockwell scales; Pre Load 3kgf, Main Load 15kgf | 30kgf | 45kgf

15N 30N 45N 15T 30T 45T 15W 30W 45W 15X 30X 45X 15Y 30Y 45Y



# **VICKERS**

### **DIN EN ISO 6507, ASTM E-92, ASTM E-384**

HV0.5	HV1	HV2	HV2.5	HV3
HV4	HV5	HV10	HV20	HV25
HV30	HV40	HV50	HV60	HV100
HV120	HV150	+HVD		



# KNOOP

### **DIN EN ISO 4545, ASTM E-92, ASTM E-384**

HK0.5 HK1	HK2	HK5	
-----------	-----	-----	--



# **BRINELL**

# **DIN EN ISO 6506, ASTM E-10**

HBW1/1	HBW1/1.25	HBW1/2.5	HBW1/5	HBW1/10
HBW1/30	HBW1/31.25	HBW2.5/6.25	HBW2.5/7.8125	HBW2.5/15.625
HBW2.5/31.25	HBW2.5/62.5	HBW2.5/187.5	HBW5/25	HBW 5/31.25
HBW 5/62.5	HBW5/125	HBW5/250	HBW10/100	HBW10/125
HBW10/250	+HBD			



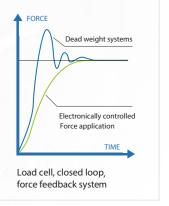
### **CONVERSIONS**

DIN EN ISO 18265, DIN EN ISO 50150, ASTM E140



# **METALLURGY**

Grain size		DIN EN ISO 643, ASTM E112
Volume fra	action	ISO 942, ASTM E562
Coating th	nickness	DIN EN ISO 1463



# QUICK CHANGE SYSTEM

# **OPTICAL SYSTEM**

The NEXUS 7700G2 new infinite optical system provides ultra sharp magnifications, excellent sharpness/depth ratio and is color corrected. The new objectives are long working distance, offering more positioning comfort to the user.

# **SET OF QUICK CHANGE OBJECTIVES**

Most production oriented hardness testing machines nowadays are supplied with a multi position turret. The turret that often can hold up to 9 different tools is a handy feature on the hardness tester but comes with a certain investment.

Commonly, in test laboratories there is no real production and the tester just needs to be versatile, able to do a good number of scales. Often there is the need to change objectives and this was always a hassle on non-turret machines, as objective changes came with necessary optical adjustments.

This is now a thing of the past as the NEXUS 7700G2 has been updated with a quick change lens/objective adapter on the swivel system.

In just a few seconds an objective can be changed.
All objective magnifications can be supplied with integrated ringlights or with a BRI-LED objective. No corrections or adjustments need to be made, no wires to be connected. Click out, click in.

The new quick change optical adapter provides efficient workflow as economic alternative to turrets.



# The purpose of software is to control complexity...

For the more advanced users, for whom the standard applications would not be sufficient, IMPRESSIONS™ 4 has an unmatched level of optional "apps" that can be installed as plugins, later, at any moment. During the purchase of your tester, decide on what you need at that moment. Widen your options at any moment by a simple e-mail and a few mouse clicks, to install optional functionality. As easy or simpler than installing an app on your mobile phone.

On the shopfloor, the large landscape screens are often an unwanted component either requiring a table top or machine mounted bracket taking a lot of space and cables to deal with. IMPRESSIONS 4 leaves you the option to go for landscape or for portrait mode on a large selection of our machines.

# POWERED BY IMPRESSIONS v4

Next gen workflow & tester control...

Just buy a software release ticket, and your tester has added functionality, regardless where it is located. A revolutionary system taking care of all your needs.

In this way we keep the learning curve, the process to work efficiently with our

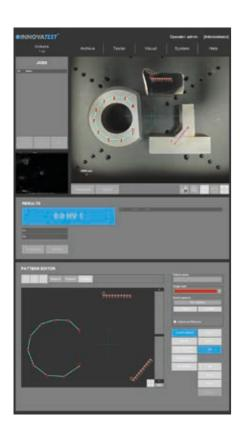
In this way we keep the learning curve, the process to work efficiently with our software limited to the level of "need to have" and "need to know". The proportion of installed and activated software never needs to be higher than your requirements.

On the higher end, IMPRESSIONS 4 connects flawlessly with quality control systems such as QDAS, exports files in CVS, XML or other formats and if your requirement is not standard, our team of engineers will efficiently find ways to handle your data properly. Bespoke solutions such as connectivity to robotic systems are standard solutions for INNOVATEST™.

Unique to IMPRESSIONS<sup>m</sup> 4 is a choice for screen size and position. Whether you wish your interface to be in portrait mode or landscape, all functionality is supported in both positions. For table top solutions like testers in laboratories, users often opt for landscape screen(s).



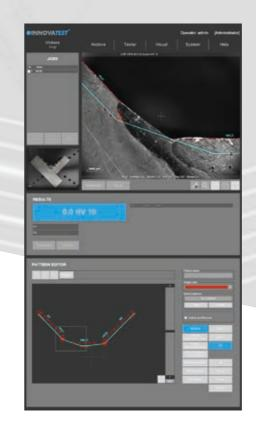
# TIME REDUCING SOFTWARE SOLUTIONS...



# 1 PATTERN EDITOR

The IMPRESSIONS™ pattern editor allows the user to create any number of test patterns with a large number of variable settings. Create test patterns with great precision and freedom. Verify the settings in the preview mode. Drag & drop patterns from one test sample to another sample. Live vision technique over zoom overview camera, no image stitching required.

Combine different patterns and even different test forces in one program, and run them fully automatically. All test points can be identified individually or to customer specifications. The label is shown in the test result list and in the test results overview and in the results print out. An important function for sample analyses at the end of a test and in the future for review of previous tests.



# **3** WELD INSPECTION (ISO 9015)

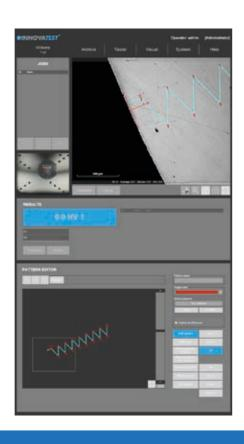
This especially developed tool enables you to conduct hardness testing on welded parts or segments according to ISO standard. Setting up the pattern according to the requirements becomes "easy-to-do", due to pre-set test points in the different zones of the weld and automatic correlation between test points. The system will run a fully automatic test procedure and display and record the results accordingly.

The Report Generator is enhanced with reporting features for this application.

# 2 CHD, SHD, NHD

How do you increase throughput in your lab? Make the most common testing design as easy to set up as possible to perform automatically and still adhere to the applicable standards. CHD/SHD/NHD testing can be started directly from the surface view or from the overview. Additional core points of hardness can be defined separately for NHD measurements.

The distances of test points are automatically set to a minimum distance, following the standard, to assure correct testing is conducted. Time saving test mode "complete all indentations – then evaluate" and "auto-stop" to complete test series as soon as the lower hardness limit has been reached. Report Generator is enhanced with reporting features for this application.

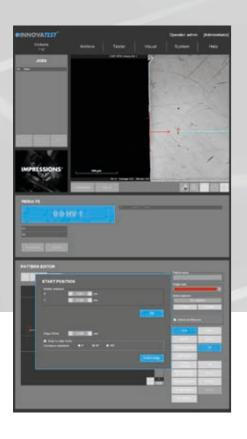


# PARTICIPATION ADDRESS TO THE VALUE OF THE PARTICIPATION ADDRESS TO THE PAR

# 4 HARDNESS OF SCREW THREAD DECARBONIZED ZONE (ISO898-1)

A specialized software tool of IMPRESSIONS™ allows you to set up and conduct fully automatic testing as per ISO898-1 for screw thread measurement of (de)-carbonized part.

The Report Generator is enhanced with reporting features for this application.

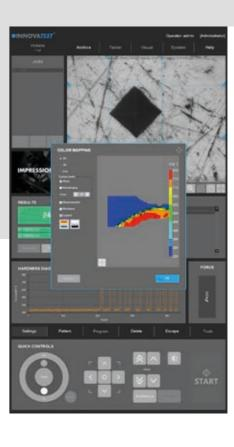


# 5 EDGE DETECTION

Technology that automatically or at a mouse click recognizes the edge of your sample. This helps to determine and fix the desired starting position for CHD or other pattern testing jobs.

# **7** 2D HARDNESS CHART

The application "Plane hardness chart", is also referred to as Color Mapping happens to be the perfect tool for securing the detail of the effective hardness distribution over the total sample cross section of heat treated samples. An important feature in material exploration, weld testing or in damage analysis.



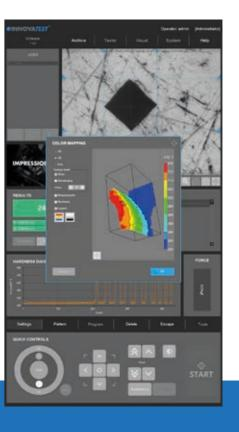


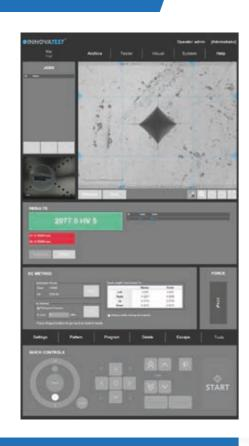
# 6 AUTOMATIC CONTOUR SCANNING

This application scans the entire outline (or partial) area of a sample. The function can be used with an objective by using the overview zoom camera for high speed scanning. The system scans the entire outline defined and stores all relevant data in the test program.

# 8 3D HARDNESS CHART

In addition to 2D graphic diagrams, the system can also automatically generate 3D diagrams. 2D and 3D hardness charts are included in one application.





# Kic CRACK MEASUREMENT

For those requiring more in depth knowledge on materials behavior, wishing to study material fracture and fatigue, crack growth can be predicted and measured by using the Kic application.

The software supports Kic crack detection under load with customized Kic result reporting. By way of one or both methods, Palmqvist or Median / Radial, fracture toughness is now a repeatable and reproducible test across multiple operators.



# 11 USER DEFINED PROGRAMS

For repeating jobs, IMPRESSIONS<sup>TM</sup> utilizes the option of setting up and storing custom test programs. For each task, a "job" can be created. All application specific parameters, such as hardness scale, force, dwell-time, pattern, conversion and the report template are stored in the same program.



# AND THE PART OF TH

# 12 REPORT GENERATOR

Imagine having a report created for you that includes: Your company name, address, contact information, labeled results related to patterns or sequential, pictures of your optical measurements, stitched images, notes section for each result or pictures, rendition of the pattern performed, overview picture of your pattern on your sample, full statistics, summary of your results, go no-go results, Pass or fail...

All this information or having the ability to only have what you need reported, we call this our Report Configurator. You decide how much or how little you report by PDF or laser printer. We even keep it simple by choosing export to CSV file, to a thumb drive or network file location. Data management at its best!

# 10 SNAPSHOT FUNCTION

This handy function in IMPRESSIONS™ allows you to make screen captures of the viewing area by way of objective view and/or Overview camera. It gives the opportunity to store such images with comments or to paste them into the report generator for further processing.

# **VIBRATION | TEMPERATURE | HUMIDITY**

# MONITORING

Our world is going through processes that have influence on climate and environment. More often we see extreme heat, extreme cold and periods of extreme rain. To assure that such disturbances of nature do not coincidentally effect your measuring or testing results, we have prepared our machines to climate change and forces of nature.



# VIBRATION & EARTH QUAKE MONITORING

The integrated high precision accelerometer electronics continuously monitor your tester's stability environment. While the tester has vibration isolators (machine dampers) installation environment is often not ideal. Think of heavy traffic, loaded fork lift trucks, excentre presses or other equipment making shop floor installation a base of trouble.

For certain countries/area's in the world where light earthquakes are so common that they are hardly noticed, the vibration monitoring system will give a warning message and stop the hardness testing process to avoid incorrect readings.

# 14 TEMPERATURE & HUMIDITY MONITORING

Extreme high or low temperatures might not only effect the hardness readings of your machine (think of installation in extremely warm countries or nearby furnaces) extreme humidity might even damage the sensitive electronics.



# **BARCODE & QR SOLUTIONS**

# **IDENTIFICATION**

The basic function of the barcode reader is to load data in to determined user fields.

The BAR | QR code module of INNOVATEST connects the machine to a database or network environment loading samples and data.



In the above application, a turbo part has been engraved with a QR code. Extra challenging was the fact that the QR code was engraved in a high polished part of the turbo shaft.

All data for the particular turbo part was fixed in the underlaying QR code. The scanner loads all customer data in the hardness testing machine and assures that the testing outcome is included in the particular test report database, fully automatic.

# METALLOSCOPETM METALLOGRAPHY SOFTWARE

The objectives on the 7700G2 make the hardness tester into an excellent highly automated metallographic microscope. Metallographic studies are of key importance in the manufacturing process of metals and steel, in the aerospace and automotive industry, in mechanical engineering, construction and in the manufacturing of a vast number of industrial and consumer products.

Microscopy is an indispensable feature of every metallographic lab, whether you investigate damages, develop novel alloy materials or perform quality control to ensure the purity of steel. The measurement of certain parameters such as volume fraction, coating thickness and grain size is specified in strict standards and norms.

Metallography is used to investigate metals from copper and titanium to iron, steel and alloys of every description. These investigations can now be performed quantitatively and reliably using the INNOVATEST Metalloscope<sup>m</sup> 1 software module, running on most of our higher-end hardness testing machines\*. \*(features of Metalloscope<sup>m</sup> 1 software depend on the particular tester model).

The microstructure of metals has a significant influence on properties such as strength and corrosion resistance. Therefore, a detailed investigation of the microstructure with the help of microscopy is central to metallographical disciplines as well as many industrial applications.



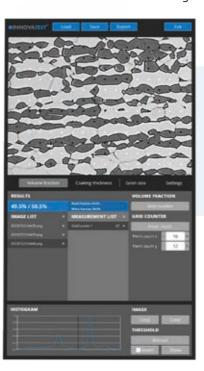
### **GRAIN SIZE**

### Grain size

The grain size index can be calculated in various 1 or 2 dimensional way; using a 1-dimensional method (from the number of grain intercepts per mm) or a 2-dimensional method (from the number of grains per mm2). Line profile: 1-dimensional grain size index calculation by counting the number of grain intercepts on a line. Hexagonal grid: 2-dimensional grain size index calculation using a superimposed hexagonal grid or single grains calculation by counting the number of grains in a specific part of the image (blue box).

# Hardness tester and metallurgical microscope.

Basic metals undergo specific treatment in order to prepare them for particular applications and to improve their characteristics, for example by adding alloying elements. In many cases, the microscopy investigation focusses on the correlation between the resulting microstructure and the material properties.



### **VOLUME FRACTION**

### /olume fraction

Various methods integrated; the example shows a sample consisting of ferrite (black material) and austenite (white material). Pixel counter: calculation based on histogram-guided image thresholding. Two automatic thresholding algorithms in addition to manual thresholding. Grid counter calculation using a superimposed grid. Each grid point can be assigned to the black material or white material. Initial values (black or white) are assigned automatically, but can be toggled manually. Grid positions are calculated by defining the number of  $g^{rid}$  points or the grid spacing.




### **COATING THICKNESS**

### Coating thickness


Calculate the thickness of a coating layer. This can be a single thickness or a mean thickness with standard deviation or a coating contour. Calculation using two parallel lines. The resulting coating thickness is the distance between these lines. Calipers can be rotated, automatic or manual. Coating contour: coating thickness calculation based on a number of measurement points. Contour edges are drawn semi-automatically and the number of measurement points can be selected by the user.

# **AUTOMATIC** IMAGE EVALUATION




# **AUTO FOCUS**

Fast & precise, observe how IMPRESSIONS™ finds focus from a large distance, as far as the travel of the Z-axis allows. Algorithms used for close distance autofocusing set new standards in AF speed.




### **AUTOMATIC MEASUREMENT**


Manual positioning of filar lines is no longer required. IMPRESSIONS™ refined measurement algorithms detect indents even on very poor or scratched surfaces and measure the relevant indent dimensions according to standards. Stay in control by switching to manual measure mode and have the option of adjusting measurements by touching the screen or using the mouse. Filar lines can be colored to give the best contrast against the specimen's surface. To assure that measurements meet relevant standards on symmetry, enable the automatic indent check. All hardness values can be converted to other scales according to ISO 18265, ISO 50150, ASTM E140.




### **ILLUMINATION SETTINGS**

IMPRESSIONS™ software automatic illumination system adapts to the correct illumination regardless of the sample surface quality, wherever on the sample, independent from material (steel, carbide, coated or ceramic). Contrast, Brightness and program, can be set automatically for each measurement or controlled manually. Sharpness can be stored with the pre-determined test.









Complex, refined algorithms ensure reproducible measurements on different materials and even on scratched and damaged surfaces.

Too bright

Irregular surface

Too dark







Poor surface

# **SUPERIOR ARTIFICAL INTELLIGENCE (AI)**

We include an advanced physics development breakthrough in the image analyses of our Brinell capable hardness testing machines.

The conventional image processing methods on hardness testing machines are fairly successful for clean images that present clear indentation boundaries. In practice, however, workpieces or samples often have rough surfaces that compromise the quality of the image processing which could potentially result in incorrect hardness values.

A human observer can easily find the indentation in both images and the exact boundaries of such indentation (see fig. 1). For a computer algorithm, finding the indentation in the right image is much more challenging due to the many gradients in this image (see fig. 2). Artificial intelligence can overcome this difficulty by training a complex computer neural network to "think" as

The INNOVATEST Brinell AI model is trained in our research facility/R&D department using powerful supercomputers. The training phase optimizes millions and millions of weight factors in a neural network, to learn how an indent can look like, using a gradient descent approach. Weight factors have been optimized by a human observer and after optimum weigh factors where determined. Using the AI function on our hardness tester to detect new indentations is called "inference" and requires significantly less computing power. The AI model has been created.


The integrated Intel® Core™ i7 processor can easily handle this task which makes it possible to install and use the INNOVATEST Brinell Al module on the NEMESIS 7700G2 as well.


During inference, a new image (a new Brinell indent image) is entered in to the neural network with weights that where determined during training (see fig. 3).


The complex algorithm is capable to calculate a "mask" on its own, this mask is plotted on top of the indent image, exactly filling the indent and marking the edges that then can be easily detected by automatic image recognition system (see fig. 4).

This super advanced technology requires no special objectives and provides even indents with poor visibility, often the case with shallow indents in rough surface materials, to be perfectly detected and measured.

The system is far superior to special objectives and standard Brinell measuring systems.















The 7700G2 has the option to install a wide variety of anvils, fixtures, flat stages, manual micrometer stages or CNC X-Y motorized stages. In combination with a load application system that ranges from 0.5kgf up to 250kgf the machines can be seen as unique in its class, with a large install base of many thousands of machines.











# **WORKPIECE CLAMP & INDENTER COVER**

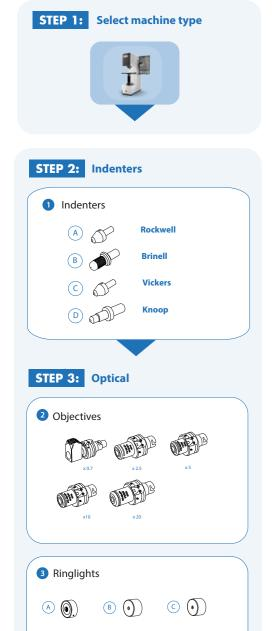
The NEXUS 7700G2 can be equipped with a workpiece clamp that provides adjustable pressure on the workpiece surface and presses the workpiece firmly to the stage or anvil. The clamp also protects the indenter against unwanted damage.

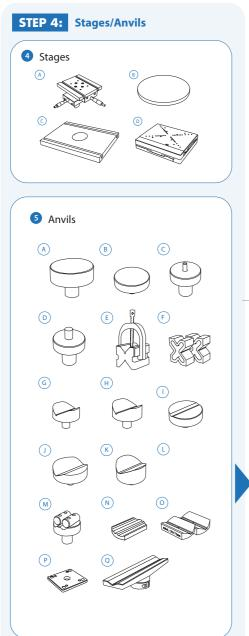


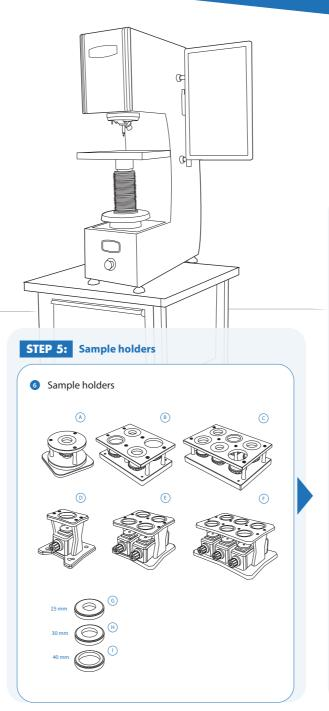
# **NEXUS 7700G2**

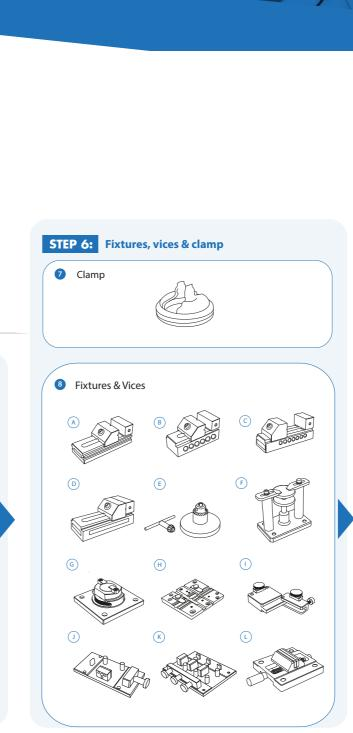
# CONFIGURE NOW:













Not all accessories are displayed on this page. Full details can be found on the Order details page.

# ORDER DETAILS

# **NEXUS 7700**G2



Universal hardness tester, 500gf - 250kgf	NEXUS 7700G2	
Plug & Play prepaired, calibration, sea & airworthy packing in "non coniferous wood" material	P&PSEAPACK120	
Colored led status indication	SA-05-0070	STANDARD

# ACCESSORIES

A	CCESSORIES			
STEP 2	Indenters			
0	Rockwell	A	Rockwell C Diamond Indenter, ISO & ASTM certified	IN/6005
			Rockwell Ball Indenter 1/16". Includes 1 carbide ball, ISO & ASTM certified	IN/7506
			Rockwell Ball Indenter 1/8". Includes 1 carbide ball, ISO & ASTM certified	IN/7606
			Rockwell Ball Indenter 1/4". Includes 1 carbide ball, ISO & ASTM certified	IN/7706
			Rockwell Ball Indenter 1/2". Includes 1 carbide ball, ISO & ASTM certified	IN/7806
	Brinell	B	Brinell Indenter 1mm. Includes 1 carbide ball. Ø6.35mm. ISO & ASTM certified	IN/7000
			Brinell Indenter 2.5mm. Includes 1 carbide ball. Ø6.35mm. ISO & ASTM certified	IN/7005
			Brinell Indenter 5mm. Includes 1 carbide ball. Ø6.35mm. ISO & ASTM certified	IN/7010
			Brinell Indenter 10mm. Includes 1 carbide ball. Ø6.35mm. ISO & ASTM certified	IN/7015
	Vickers	C	Macro Vickers Indenter Ø6.35mm, ISO & ASTM certified	IN/8010
	Knoop	D	Macro Knoop Indenter Ø6.35mm, ISO & ASTM certified	IN/8220
STEP 3	Optical			
2	Objectives		BRI-LED Brinell Quick change objective 0.7x	SA-05-0064
			Quick change objective 2.5x	SA-05-0066
			Quick change objective 5x	SA-05-0067
			Quick change objective 10x	SA-05-0068
			Quick change objective 20x	SA-05-0069
3	Ringlights		Quick change ringlight 2.5x	SA-05-0071
			Quick change ringlight 5x	SA-05-0072
			Quick change ringlight 10x	SA-05-0073
STEP 4	Stages/Anvils			
4	Stages	A	Manual X-Y stage with analogue metric micrometers, 180x160mm Displacement: 25x25mm, scale 0.01mm, max load 300kg	UN-TESTTABLE/030
	Clamping, locking & fixing adapters		Lock flange	UN-XYZ BUSH55
			Mounting plate for lock flange	UN-XYZ30FP50-55
		B	Testing table ø200mm	UN-TESTTABLE/011
			Testing table ø235mm	UN-TESTTABLE/013
			Testing table Ø200mm (61 - 65HRC) requires lock flange	CM-08-0194
		C	Large flat surface testing table 350x250mm, thickness 30mm with 2 T-slots, for large components	UN-TESTTABLE/015
			Large flat surface testing table 450x350mm, thickness 35mm with 2 T-slots, for large components	UN-TESTTABLE/016

	Large flat surface testing table 600x300mm, thickness 25mm, with 2 T-slots, for large light components	UN-TESTTABLE/019
D	iSMART™ motorized CNC X-Y stage, 215x160mm, total load up to 400Kgf max. Displacement: 75x75mm, resolution 0.001mm, repeatability+/-0.0015mm	MA-XY7575S
	iSMART™ stage, 260x205mm, total load up to 400Kgf max. Displacement: 120x120mm, resolution 0.001mm, repeatability+/-0.0015mm	MA-XY1212S
	iSMART™ stage, 360x205mm, total load up to 400Kgf max. Displacement: 220x120mm, resolution 0.001mm, repeatability+/-0.0015mm	MA-XY2212S
	iSMART™ stage, 490x224mm, total load up to 400Kgf max. Displacement: 340x120mm, resolution 0.001mm, repeatability+/-0.0015mm	MA-XY3412S
Cable sets, mounting & Connectivity for motorized stage	Lock flange	AS3000-21-01
	Mounting plate for lock flange	UN-XYZ30FP50-100
	iSMART™ X-Y stage connection cable	CE-99-0031
Anvils	Flat anvil 60mm	AS3000-19-04
В	Flat anvil 80mm	UN-TESTTABLE/002
C	Spot anvil 5mm	UN-ANVIL/010
D	Spot anvil 10mm	UN-ANVIL/011
E	V block with bracket 40x40x50mm (LxBxH)	UN-VBLOCK404050
F	Steel, cross type, (X) V-block 60x120x100mm 8-90mm pair	UN-CROSSBLOCK01
G	V-anvil ø40mm 6-60mm	UN-ANVIL/005
H	V-anvil ø63mm 10-100mm	UN-ANVIL/006
	V-Anvil ø80mm 3.3-20mm	UN-ANVIL/040
J	V-Anvil ø80mm 15-80mm	UN-ANVIL/045
K	V-Anvil ø80mm 23-140mm	UN-ANVIL/050
L	Anvil for spherical specimen dia. 6-25,4mm	UN-ANVIL/200
M	Cylindrical V anvil 6-80mm	UN-CVANVIL680
	Cylindrical V anvil 50-200mm	UN-CVANVIL50200
	Test table 100x100mm, V grove 20mm wide, 10mm deep	UN-TESTTABLE/040
N	Small V-Anvil 3-20mm requires base plate (Requires Manual/Autom. X-Y stage)	UN-ANVILSV/105
0	Large V-Anvil 20-75mm requires base plate (Requires Manual/Autom. X-Y stage)	UN-ANVILLV/106
P	Base plate for V-anvils un-anvilsv/105 & 106	UN-VANVILBASEPL
0	Extra long V-Anvil (Ø10 - Ø100)	CM-08-0186
Sample holders		
Sample holders A	1 position sample holder, for 1 embedded sample, diameter 50mm or 2"	UN-ESH1
В	4 position sample holder, for max. 4 embedded samples, diameter 50mm or 2"	UN-ESH4
C	6 position sample holder, for max. 6 embedded samples, diameter 50mm or 2"	UN-ESH6
D	1 position sample holder, for 1 embedded sample, diameter 50mm or 2" with front operation elevator knob	BM-08-0052
E	4 position sample holder, for max. 4 embedded samples, diameter 50mm or 2" with front operation elevator knob	BM-08-0053
F	6 position sample holder, for max. 6 embedded samples, diameter 50mm or 2" with front operation elevator knob	BM-08-0054
	Cable sets, mounting & Connectivity for motorized stage  Anvils  Anvils  A  B  C  D  E  F  G  H  I  J  K  L  M  N  O  P  Q  Sample holders  Sample holders  A  B  C  D	2 T-slots, for large light components  Displacement Tays Symm, resolution 0.001mm, repeatability+/-0.0015mm  ISMART" stage, 260x205mm, total load up to 400Kgf max. Displacement Tays Symm, resolution 0.001mm, repeatability+/-0.0015mm  ISMART" stage, 260x205mm, total load up to 400Kgf max. Displacement: 220x120mm, resolution 0.001mm, repeatability+/-0.0015mm  ISMART" stage, 360x205mm, total load up to 400Kgf max. Displacement: 220x120mm, resolution 0.001mm, repeatability+/-0.0015mm  ISMART" stage, 490x224mm, total load up to 400Kgf max. Displacement: 340x120mm, resolution 0.001mm, repeatability+/-0.0015mm  Lock flange  Lock flange  Mounting plate for lock flange ISMART" XY stage connection cable  Anvils  A Flat anvil 60mm  B Flat anvil 60mm  C Spot anvil 10mm  C Spot anvil 10mm  D Spot anvil 10mm  V block with bracket 40x40x50mm (Lx8xH)  F Steel, cross type, (X) V-block 60x120x100mm 8-90mm pair  V-anvil e40mm 6-60mm  H V-anvil e63mm 10-100mm  U V-Anvil e63mm 10-100mm  V-Anvil e80mm 3.3-20mm  V-Anvil e80mm 3.3-20mm  V-Anvil a80mm 23-140mm  A vil for spherical specimen dia. 6-25,4mm  My Cylindrical V anvil 6-80mm  Cylindrical V anvil 6-80mm  Test table 100x100mm, V grove 20mm wide, 10mm deep  N Small V-Anvil 30-200mm  Test table 100x100mm, V grove 20mm wide, 10mm deep  P Base plate for V-anvils un-anvilsv/105 & 106  E xtra long V-Anvil (201 - 20100)  Sample holders  Sample holders  Sample holders  A 1 position sample holder, for 1 embedded sample, diameter 50mm or 2" with front operation elevator knob  F 6 position sample holder, for max. 4 embedded samples, diameter 50mm or 2" with front operation elevator knob  F 6 position sample holder, for max. 6 embedded samples, diameter 50mm or 2" with front operation elevator knob  F 6 position sample holder, for max. 6 embedded samples, diameter 50mm or 2" with front operation elevator knob  F 6 position sample holder, for max. 6 embedded samples, diameter 50mm or 2" with front operation elevator knob

		1 insert reduction ring 25mm	UN-ESHI25	
		1 insert reduction ring 30mm	UN-ESHI30	
		1 insert reduction ring 40mm	UN-ESHI40	
		1 insert reduction ring 1"	UN-ESHI1	
		1 insert reduction ring 1 1/4"	UN-ESHI125	
		1 insert reduction ring 1,5"	UN-ESHI15	
STEP 6	Fixtures, vices & clamp			
<b>7</b>	Clamp	Clamping nose assembly	SA-02-0128	
8	Fixtures & vices A	Polished precision vice with lock down system, jaw width 25mm, opens 20mm	UN-VICE/210	
	В	Polished precision vice with lock down system, jaw width 36mm, opens 42mm	UN-VICE/215	
	C	Polished precision vice with lock down system, jaw width 48mm, opens 75mm	UN-VICE/220	
	D	Polished precision vice with lock down system, jaw width 75mm, opens 100mm	UN-VICE/230	
	E	Axle chuck 500 series for cylinder parts, dia. 0.4mm to 5mm	UN-AXLECHUCK	
	F	Universal Clamp & Leveling Device	UN-CLAMP/105	
	G	Thin metal clamp	UN-CLAMP/115	
	H	V groove clamp for small round parts dia.0.8-5mm	UN-VGROOVE- CLAMP	
		Wire Testing Fixture for specimen dia. 0.8-3.5mm	UN-WIRE/105	
	J	JOMINY Fixture, for 1 quench end test sample, quick release function	UN-JOMFIX1	
	K	JOMINY Fixture, for 3 quench end test sample, quick release function	UN-JOMFIX3	
	L	Small parts vice jaw width 55mm, open 50mm, self centering	UN-VICE/115	
	Software			
	Additional software	Manual on-screen measurement	UN-MANM	STANDARD
		Automatic measurement	UN-AUTOM	STANDARD
		Automatic focussing	UN-AUTOFOC	STANDARD
		Report configurator	UN-REPORTA	STANDARD
		Snapshot function	UN-SNAPSH	STANDARD
		Advanced 3 axis coordinate & free style indent pattern configurator, for motorized stage only	UN-TESTPAT01	
		Advanced 3 axis coordinate & free style indent pattern configurator, + CHD, SHD, NHD and edge detection, (supports manual & digital micrometer stages only)	UN-TESTPAT02	
		Image stitching, composes full stage overview, and detailed sample overview in high resolution. Requires a motorized stage.	UN-IMST01	
		KiC crack detection under load. Palmqvist & Median / Radial fracture toughness	UN-CRKPAR	
		Automatic Contour scanning	UN-CSCAN	
		2D / 3D hardness scanning (mapping, includes automatic contour scanning)	UN-CSCAN2D3D	
		Drawing and measuring (distance & angles) application	UN-DRMEAS	
		Automatic edge detection	UN-EDGEDTC	
		Force depth/time diagram	UN-FDDIAGR	
		ISO898-1 screw thread measurement of (de)-carbonized part. Requires UN-CSCAN	UN-ISO898/1	
		ISO-2702 tap screw thread measurement	UN-ISO2702	
		User level management	UN-LEVMAN	STANDARD

	CHD, SHD, NHD configurator & graphic interface for analogue and digital micro meter stage only (not including full pattern editor)	UN-MCHD	
	CHD, SHD, NHD configurator & graphic interface requires: indent pattern configurator (TESTPAT01)	UN-PATCHD	
	Q-DAS Certified connectivity protocol	UN-QDAS	
	Advanced 3-axis communication protocol for robotic systems	UN-REMC	
	ISO bullets casings pattern configurator and reporting system	UN-SHELLCONF	
	Vibration, temperature & humidity monitoring	UN-VIBCLC	
	Artificial Intelligence Deep Learning Brinell module	UN-AIDLB01	
	Barcode & QR data mapping software	UN-SCANFLOW	
	Metalloscope™ Metallogy software pack	UN-MSCPV1	
Connectivity plus	Bluetooth connectivity	UN-BTADAPT	
	Utility software; Import test results in MS applications like Excel	UN-SW/905	
	USB to USB null modem cable 2.5M	BE-99-0025	
	Wireless system Keyboard & wireless mouse	UN-SKBSET	STANDARD
	Virtual joystick, on screen		STANDARD
Machine stand	Cabinet test table with drawer for hardness testers 71x75x70cm	UN-STAND/950	
	Seaworthy packing box for 950/960	PACK/100	
Printer	Laser Printer	UN-PRINT	
Projector	On request, any brand of choice	UN-PROJECTOR	
	UKAS EN   ISO 17025 Direct/Indirect calibration report	CCERTFEE/UKAS	
ISO 17025 UKAS ISO / ASTM Calibration	BRINELL direct and indirect calibration & certification, traceable, in compliance with ISO & ASTM, NADCAP. Includes direct force and indirect verification report (block readings), report, flat fee for selected common scales, per scale.	CCERTUKAS/1B	
ISO 17025 UKAS ISO / ASTM Calibration	VICKERS direct and indirect calibration & certification, traceable, in compliance with ISO & ASTM, NADCAP. Includes direct force and indirect verification report (block readings), report, flat fee for selected common scales, per scale.	CCERTUKAS//1V	
ISO 17025 UKAS ISO / ASTM Calibration	KNOOP direct and indirect calibration & certification, traceable, in compliance with ISO & ASTM, NADCAP. Includes direct force and indirect verification report (block readings), report, flat fee for selected common scales, per scale.	CCERTUKAS/1K	
ISO 17025 UKAS ISO / ASTM Calibration	ROCKWELL direct and indirect calibration & certification, traceable, in compliance with ISO & ASTM, NADCAP. Includes direct force and indirect verification report (block readings), report, flat fee for selected common scales, per scale.	CCERTUKAS/1R	
Cover	Machine cover 600x700x1000mm	UN-COVER5	

# **ACCESSORIES**

# **INDENTERS**





Rockwell Diamond Indenter



1/16" Carbide Ball Indenter



1/8" Carbide Ball Indenter



1/4" Carbide Ball Indenter



1/2" Carbide Ball Indenter



Macro Vickers Indenter Ø6.35mm



Macro Knoop Indenter Ø6.35mm



2.5mm Carbide Ball Indenter Ø6.35mm

5mm Carbide Ball Indenter Ø6.35mm

# **OPTICAL**

### Objectives



0.7x Quick change LWD objective



5x Quick change LWD objective





10x Quick change LWD objective



20x Quick change LWD objective



















# (**c**) SA-05-0073

# **STAGES/ANVILS**

### Stages



UN-TESTTABLE/030







UN-TESTTABLE/015 UN-TESTTABLE/016 UN-TESTTABLE/019



iSMART™ stages MA-XY7575S MA-XY2212S MA-XY1212S MA-XY3412S

# Anvils



AS3000-19-04



UN-TESTTABLE/002

UN-ANVIL/010

**(c)** 







# STAGES/ANVILS **Anvils**



UN-ANVIL/005

UN-ANVIL/006

(H)



UN-CVANVIL680 UN-ANVILSV/105 UN-CVANVIL50200





UN-ANVILSV/106



UN-VANVILBASEPL



UN-ANVIL/200

UN-ANVIL/050



# **SAMPLE HOLDERS**



Sample holders - Front operation







UN-ESH1 UN-ESH4 UN-ESH6

BM-08-0052

BM-08-0054 BM-08-0056



UN-ESHI30 UN-ESHI40

UN-ESHI25







# CLAMP



# **FIXTURES & VICES**



UN-VICE/210

Fixtures & vices



UN-VICE/215







UN-VICE/220 UN-VICE/230 UN-AXLECHUCK







# **SPECIFICATIONS**

# **HARDNESS SCALES**



ROCKWELL  EN-ISO 6508 ASTM E-18 JIS Z 2245	Regular Rockwell scales; Pre Load 10kgf, Main Load 60kgf   100kgf   150kgf  A   B   C   D   E   F   G   H   K   L   M   P   R   S   V  Superficial Rockwell scales; Pre Load 3kgf, Main Load 15kgf   30kgf   45kgf  15N   30N   45N   15T   30T   45T   15W   30W   45W   15X   30X   45X   15Y   30Y   45Y
VICKERS  ISO 6507 ASTM E384, E92 JIS B 7725	HV0.5   HV1   HV2   HV2.5   HV3   HV4   HV5   HV10   HV20   HV25   HV30   HV40   HV50 HV100   HV120   HV150
Kic Fracture toughness	All Vickers forces & scales
KNOOP ISO 4545 ASTM E92 JIS Z 2251	HK0.5   HK1   HK2   HK5
BRINELL ISO 6506, ASTM E10 JIS Z 2243  PLASTIC	HBW1/1   HBW1/1.25   HBW1/2.5   HBW1/5   HBW1/10   HBW1/30   HBW1/31.25   HBW2.5/6.25   HBW2.5/7.8125   HBW2.5/15.625   HBW2.5/31.25   HBW2.5/62.5   HBW2.5/187.5   HBW5/25   HBW5/31.25   HBW5/62.5   HBW5/125   HBW5/250   HBW10/100   HBW10/125   HBW10/250   HBW10/135   HBW10/250   HBW10/135   HBW10/250   HBW10/135   HBW10/250   HBW10/135   HBW10/250   HBW10/135   HBW10/250   HBW10/135   H
ISO 2039	
CARBON	HR 2.5/7 HR 5/7   HR 5/20   HR 5/40   HR 5/60   HR 5/100   HR 5/150 HR 10/20   HR 10/40   HR 10/60   HR 10/100   HR 10/150
HVD (HVT)	HV5   HV10   HV20   HV25   HV30   HV50   HV60   HV100   HV120   HV150
HBD (HBT)	HBW1/5   HBW1/10   HBW1/30 HBW2.5/6.25   HBW2.5/7.8125   HBW2.5/15.625   HBW2.5/31.25   HBW2.5/62.5   HBW2.5/187.5 HBW5/25   HBW5/31.25   HBW5/62.5   HBW5/125   HBW5/250 HBW10/100   HBW10/125   HBW10/250
CONVERSIONS	Conversion to other hardness scales according to ASTM E140, ISO 18265, GB/T 1172
METALLURGY	Grain size DIN EN ISO 643, ASTM E112
	Volume fraction ISO 942, ASTM E562
	Coating thickness DIN EN ISO 1463

# TECHNICAL DRAWINGS

260

# **TEST FORCE**



Force application	Loadcell Closed loop, force feedback system	
Test forces	0.5kgf – 250kgf	
<b>Test force tolerance</b>	< 0.5%	
<b>Dwell time settings</b>	1 - 999 seconds	

# **SYSTEM**



Electronic system Standard (Recommended)	High performance embedded controller, i7, mSSD 120 GBxx, MS Windows® 10 operated , up to 8 years* INNOVATEST warranty
Electronic system (Optional)	High performance external controller, i9, mSSD 120 GBxx, MS Windows® 10 operated, 1 year factory warranty
Screen(s)	22" full colour touchscreen
<b>Display resolution</b>	0.01 HV, HK, HB
Statistics	Total test, max, min, average, range, standard deviation, All in real time after each test
Hardness conversion	Rockwell, Rockwell Superficial, Vickers, Brinell, Knoop, Leeb & Tensile
Software	No. of tests, Mean, St. Deviation, Min., Max., Range, CP, CPk, individual readings list, storage memory, Dwell time, test force setting, scale selection, calibration etc.
Data output	XML, CSV, Certified for Q-DAS (Optional)
Connectivity	4 USB ports, RJ45 Ethernet LAN, W-LAN, RS-232, Bluetooth

# **GENERAL**

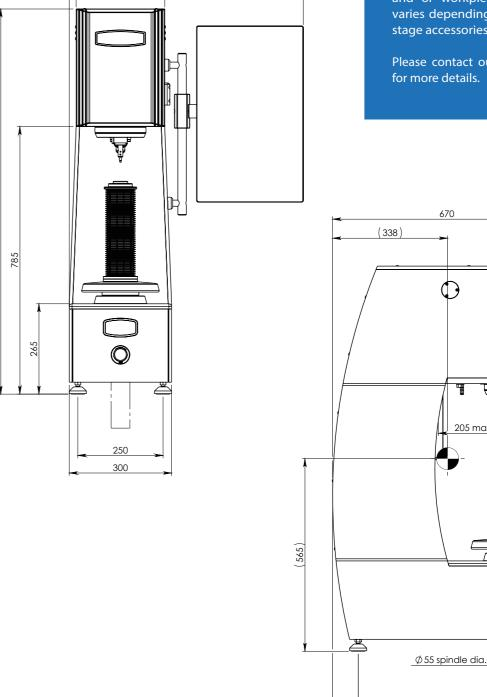


<b>Machine dimension</b>	687mm x 670mm x 1130mm
Machine weight	190 kg
Workpiece accommodation	340mm (H) x 205mm (D)
Power supply	100VAC to 240VAC, 50/60Hz, single phase
<b>Operating temperature</b>	10°C to 35°C
<b>Power consumption</b>	100W
Humidity	10% to 90%, non-condensing
Noise emission	< 70 db(A)

<sup>\*</sup> Check individual warranty conditions

All dimensions in these drawings are in mm, approximate. Working heights and or workpiece accommodation varies depending on the stages and stage accessories used.

Please contact our sales department for more details.



# OTHER MODELS IN THE

# **UNIVERSAL RANGE**



# **VERZUS 750U**

Fully automatic, load cell, Closed loop, force feedback universal hardness tester with electronic micrometer or analogue eyepiece. IMPRESSIONS™ 8.5″ full color touchscreen.

See brochure B19V750U/XX



# **FENIX 300U**

Load Cell, Closed loop, force feedback, test force application system Universal hardness tester with I-TOUCH™ system. See brochure B20F300/XX



# **NEMESIS 5100G2**

Multi load cell, Closed loop Fully automatic, 8 position turret Rockwell, Superficial Rockwell, Micro/Macro Vickers, Knoop & Brinell Hardness testers Descending test head, 150 mm fixed work piece position. See brochure B23N5100G2/XX



# **NEMESIS 9100G2**

Multi load cell, Closed loop Fully automatic, 8 position turret Rockwell, Superficial Rockwell, Micro/Macro Vickers, Knoop & Brinell Hardness testers Descending test head, 300 mm fixed work piece position. See brochure B23N9100G2/XX



# **NEXUS 8100**

Heavy duty fully automatic, load cell, Closed loop, force feedback universal hardness tester with full HD optical zoom stage overview camera, IMPRESSIONS™ 15″ full color touchscreen.

See brochure B19N8100/XX



# **NEXUS 8100XL**

Heavy duty fully automatic, load cell, Closed loop, force feedback universal hardness tester with full HD optical zoom stage overview camera, IMPRESSIONS™ 15″ full color touchscreen. See brochure B19N8100/XX



# **NEMESIS 9600**

Heavy duty fully automatic, load cell, Closed loop, force feedback universal hardness tester with full HD optical zoom stage overview camera, IMPRESSIONS™ 15″ full color touchscreen.

See brochure B19N9600/XX

We reserve the right to change or modify specifications of the products without prior notice. We recommend you

to contact our sales office for

Changes in products and/ or product specifications

can emerge due to new technologies and continuous

development.

Brochure B23N7700G2/01/EN

up-to-date information.

© All rights reserved, 2023

www.innovatest-europe.com

### **EUROPE**

# INNOVATEST Deutschland GmbH. Sales & Service

Phone: +49 245 670 59 500 info@innovatest-deutschland.com www.innovatest-deutschland.com

# INNOVATEST France SARL Sales & Service

Phone: +33 1 848 88038 commercial@innovatest-france.com www.innovatest-france.com

# INNOVATEST UK Ltd. Sales & Service

Phone: +44 (0) 121 824 4775 info@innovatest-uk.com www.innovatest-uk.com

# INNOVATEST Polska sp. z.o.o Sales & Service

Phone: +48 697 099 826 info@innovatest-polska.pl www.innovatest-poland.com

# MIDDLE EAST

# INNOVATEST Middle East LLC Sales & Service

Phone: +971-4-880 0875 info@innovatest-mideast.com www.innovatest-mideast.com

# NORTH-AMERICA

# INNOVATEST USA Inc. Sales & Service

Phone: +1 267 317 4300 info@innovatest-usa.com www.innovatest-usa.com

# ASIA

# INNOVATEST Shanghai Co,. Ltd. Sales & Service

Phone: +86 21 60906200 Fax: +86 21 60912595 info@innovatest-shanghai.com www.innovatest-shanghai.com

# INNOVATEST Japan Co., Ltd. Sales & Service

Phone: +81 3 3527 3092 Fax: +81 3 3527 3093 info@innovatest-japan.com www.innovatest-japan.com

# INNOVATEST South East Asia Sales & Service

Phone: +65 6451 1123 Fax: +65 6452 1011 info@innovatest-singapore.com www.innovatest-singapore.com

